DOUNREAY STAKEHOLDER GROUP

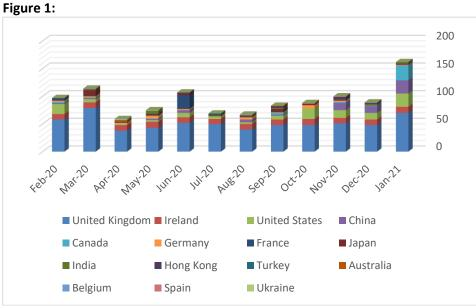
WEBSITE REPORT 2020/21

Introduction

During the year of 2020/21 the website continues to be maintained and updated on a regular basis and continues to see a steady stream of visitors to the website. There was a total of 1,194 visitors to the site, 216 were returning visitors with 978 new visitors to the site.

Breakdown by Countries

Regarding countries, the web site received most visitors from United Kingdom and United States. The total visits, broken down by countries is shown below. The website was revamped during the year and hence figures are lower than previous year.



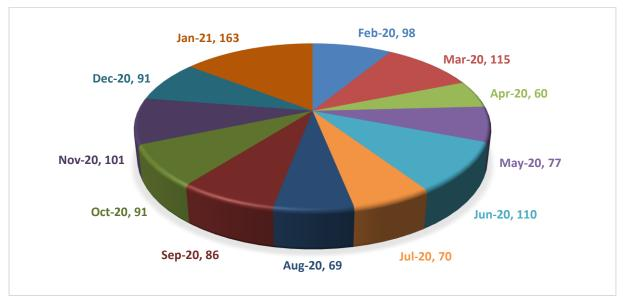
Other countries registered as visiting the website on a less regular basis (and not included in figure 1) include:

United Arab Emirates	Austria	South Korea
Netherlands	Taiwan	Argentina
Brazil	Switzerland	Czechia
Finland	Hungary	Italy
Lithuania	Peru	Pakistan
Sweden	Singapore	Tunisia



Website hits

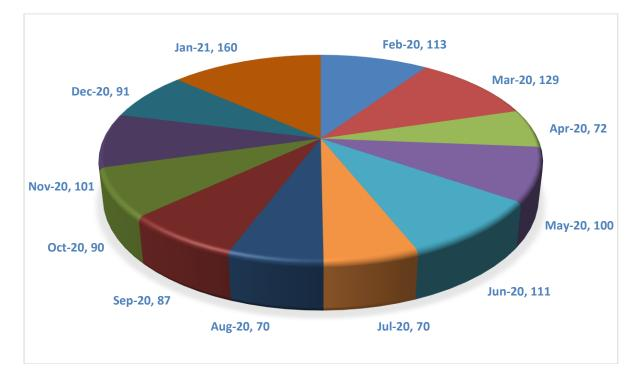
Website hits, have remained relatively stable throughout April 2020 to January 2021, with the highest website hits recorded in the March 2020, June 2020 and January 2021. Figure 2 provides breakdown.



Website visitors

The chart below summarises the number of visitors to the website throughout (Jan 2020 to Jan 2021).

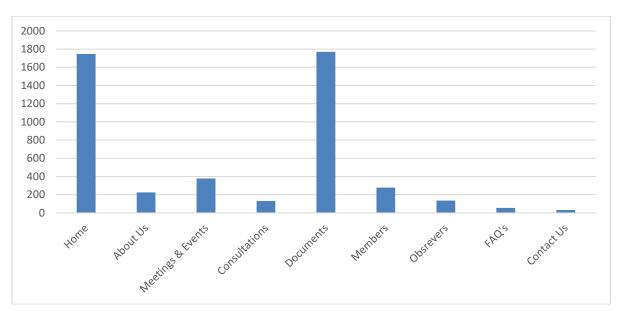




OFFICIAL

OFFICIAL

Most viewed pages within website Figure 4:



Current as at end of January 2021

DSG Secretariat 8th February 2021

OFFICIAL